

# Garage Doors

Double-leaf aluminium frame doors with panel infills



### **Garage doors** Easy access to garages and outbuildings



Double-leaf insulated NT60-2 and NT80-2 garage doors are the ideal for replacements for older hinged doors. These maintain a classic look without having to do without the advantages of modern function and security. Your Hörmann specialised trade partner would be happy to assist you.





#### Aluminium frame construction with panel infill

The frame's aluminium extrusion profiles and 42-mm-thick, PU-foamed infill made of steel sandwich panels ensure the required garage door stability and guarantee a long service life.

#### Ready-to-fit door set

Hörmann NT80-2 garage doors are delivered ready-to-fit with a profile cylinder mortice lock, a lever handle set with a security rose escutcheon outside and oval rose escutcheon inside and 3-way adjustable, maintenance-free hinges.

The NT 60-2 comes as a fully assembled door set.

#### Good thermal insulation


The especially good insulation of the NT80-2 garage doors, including profiles with thermal breaks, helps to avoid draughts and unnecessary heat losses. This saves energy if, for example, the garage is also used as a hobby room.

#### Matching Hörmann sectional doors

Hörmann can provide you with a double-leaf garage door to match your sectional garage door, with the exact same alignment on request.

e=
•
11

S-ribbed





L-ribbed

There are three infill designs to choose from matching S, M and L-ribbed Hörmann sectional doors. You can find further information at www.hormann.co.uk

Copyright: No part or excerpt may be reproduced without our prior permission. Subject to changes. The doors shown are example applications – no guarantee.

# 4 surface finishes

You have the choice

### A vast array of colours

Integrate your garage door into your home's colour concept.

### 15 preferred colours

Grey Aluminium	RAL 9007
White aluminium *	RAL 9006
Terra brown *	RAL 8028
Clay brown	RAL 8003
Ochre brown	RAL 8001
Window grey	RAL 7040
Light grey	RAL 9006
Stone grey	RAL 9007
Anthracite grey *	RAL 7016
Fir green	RAL 6009
Moss green	RAL 6005
Pigeon blue	RAL 5014
Pigeon blue	RAL 5014
Pigeon blue Steel blue	RAL 5014 RAL 5011
Steel blue	RAL 5011


#### **15 equally-priced preferred colours** Steel sectional doors are available as standard in Traffic white, RAL 9016, as well as in 15 inexpensive preferred colours and around 200 colours from the RAL colour chart, with the exception of pearl-effect, fluorescent and metallic colours.

You can choose from 3 preferred colours\* for the new surface finish Sandgrain.


Woodgrain, Traffic white, RAL 9016



Sandgrain, Traffic white, RAL 9016



Micrograin, Traffic White, RAL 9016



Silkgrain, Traffic White, RAL 9016

Woodgrain

Sandgrain

homes.

Micrograin

effects.

On this inexpensive, robust surface with an authentic sawn timber look, minor scratches can be easily repaired by working with the texture.

This finely structured surface is an ideal choice for priceconscious owners and is particularly suited for modern

This surface features a wave profile that is embossed into smooth steel, producing attractive light and shadow

**Silkgrain** Thanks to its elegant door appearance, the silky smooth Silkgrain surface finish is the first choice for modern architecture. A 50% thicker exterior sheet on the sections also ensures higher stability and even smoother running.

\* Preferred colours for Sandgrain surface finish

### 6 Decograin surface finishes

For NT-60-2 doors





Decograin Golden Oak: medium brown, golden yellow oak design



Decograin Dark Oak: walnut-coloured oak design



Decograin Night Oak: dark, intense oak design



Decograin Rosewood: mahogany-coloured timber design



Decograin Winchester Oak: natural-coloured knotty oak design



Titan Metallic CH 703: anthracite with a metallic effect

Decograin surface finishes

Decograin is available in five natural-looking timber designs for M-ribbed, L-ribbed and Panelled door styles and with an anthracite metallic effect, only for M-ribbed and L-ribbed door styles.

An embossed woodgrain gives it all the aesthetics of timber.

The door remains beautiful for a long time thanks to the special surface protection of the UV-resistant plastic film coating on the outside of the steel sections.

### **Garage doors** Two versions of Hörmann quality



NT 60-2 garage door

Standard equipment Double-leaf garage door for fitting in the opening, opening outwards

NT 60-2

Leaf frame and door frame Aluminium profiles, depth 60 mm

Solid construction

**Door infill** Double-skinned, PU-foamed steel sections, depth 42 mm

Door infill surface finish Exterior: Woodgrain, Sandgrain, Silkgrain, Micrograin and Decograin\* Interior: Stucco-textured, RAL 9002

**Standard colour:** Frame, leaf profile and infill: Traffic white, RAL 9016 Interior infill: Grey white, RAL 9002

Size range Up to 2500 × 2558 mm (RAM)

Locking Mortice lock 1314

Optiona
---------

Handle variants	
RAL colours to choose	
Slide rail overhead door closer (OTS)	
Door stay	
Window and aluminium frame glazing	
Triple locking with security bolts in frame	
Electric door strike (for day release)	
Also available as a single-leaf door	

Further information can be found in the current dealer price list.

\* In the surface finishes Dark Oak, Golden Oak, Night Oak, Winchester Oak, Rosewood and Titan Metallic CH 703 with block frame or corner frame, you will receive a frame matching the Decograin surface finish.



NT80-2 garage door

All colours based on RAL.

More information on colours and surface finishes can be found in Hörmann's sectional garage doors brochure and on the Internet at www.hormann.co.uk.

## NT80-2

### Insulated

#### Standard equipment

Double-leaf, insulated garage door for fitting in the opening, **opening inwards** 

#### Leaf frame and door frame

Aluminium profiles with thermal break, based on the TC80-2 from the entrance door range

#### Door infill

Double-skinned, PU-foamed steel sections, depth 42 mm

#### Door infill surface finish

Exterior: Woodgrain, Sandgrain, Silkgrain, Micrograin Interior: Stucco-textured, RAL 9002

#### Standard colour:

Frame, leaf profile and infill: Traffic white, RAL 9016 Interior infill: Grey white, RAL 9002

Size range Up to 2600 × 2500 mm (RAM)

#### Locking

5-point locking, rebate locking bolt in fixed leaf with stainless steel security bolts in the frame

Optional
Opening outwards
Handle variants
RAL colours to choose
Slide rail overhead door closer (OTS)
Door stay
Electric door strike
Retractable bottom seal (version without threshold)
Further accessories and optional extras from the TopComfort entrance door programme, style 102

Also available as a single-leaf door

### Equipment Quality in the details

#### Hinges

NT 60-2: 2 two-part hinges, for garage doors in RAL 9016, Traffic white For garage doors in colour and RAL to choose: Cast aluminium, natural finish (F1) For garage doors with Decograin surface finish: Hinges in a matching colour

NT80-2: Per door leaf two 2-part, 3-way adjustable, maintenance-free aluminium hinges Matching the door colour: RAL 9016, hinges in RAL 9016 For doors in RAL to choose: aluminium E6 / EV 1 hinges

#### Lever handle

NT 60-2: For garage doors in RAL 9016, Traffic white and Decograin finish: Plastic lever handle set, black For garage doors in colour and RAL to choose: Cast aluminium lever handle set, natural finish (F1)

NT80-2: aluminium lever handle set, exterior with knob (optional) For door colour: RAL 9016, lever handle set: RAL 9016 For door colour RAL to choose: aluminium lever handle E6/EV 1 Optional: stainless steel handle set

#### Locking

NT 60-2: mortice lock Optional: triple security lock with security rose escutcheon

NT80-2: lock with 5-point locking with security rose escutcheon and swing bolt, lock cover in stainless steel

#### Hold-open device

NT 60-2: through latching bolt at top and bottom on fixed leaf (standard)

Optional: door stay for the traffic leaf, hold-open device, door leaf selector for fixed and traffic leaf

NT80-2: rebate locking bolt Optional: door stay

#### NT 60-2



3-way adjustable hinges



Aluminium lever handle



Additional security bolt



One swing bolt each at top and bottom 5 locking points and 3 swing bolts

#### NT80-2



3-way adjustable hinges



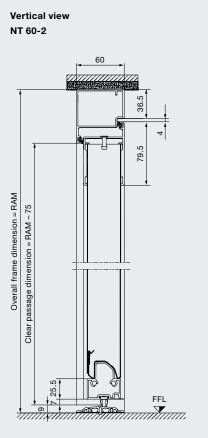
Stainless steel handle set (optional)

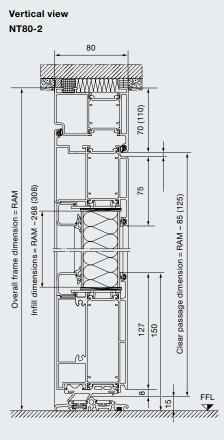


Security bolts

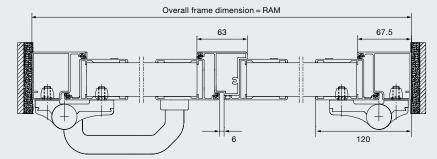


## **Fitting data**

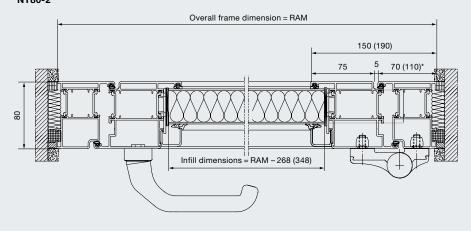




Horizontal view NT 60-2



#### Horizontal view NT80-2





# Experience Hörmann quality in new construction and modernisation

Hörmann provides an excellent basis for comprehensive planning. Carefully matched solutions offer you the very best in perfectly designed products for every area.

#### Garage doors

Optimally match your personal architectural style: up-and-over or sectional doors made of steel, grp or timber.

#### Door operators

Enjoy extra convenience and break-in-resistant security: Hörmann operators for garage doors and entrance gates.

#### Entrance doors

Our comprehensive entrance door ranges include models that fit almost every need and requirement.

#### Steel doors

Sturdy doors for your entire home, from basement to roof.

#### • Frames

Choose from our comprehensive range of products for new construction, expansion and modernisation.



Garage doors and entrance gate operators



ThermoPro entrance door



Steel doors

### Hörmann: Quality without Compromise



Hörmann KG Amshausen, Germany



Hörmann KG Dissen, Germany



Hörmann KG Antriebstechnik, Germany

Hörmann KG Brandis, Germany



Hörmann KG Freisen, Germany



Hörmann KG Brockhagen, Germany



Hörmann KG Ichtershausen, Germany




Hörmann KG Werne, Germany

Hörmann Beijing, China



Hörmann Genk NV, Belgium





Hörmann Alkmaar B.V., Netherlands



Hörmann LLC, Montgomery IL, USA



Hörmann Legnica Sp. z o.o., Poland



Hörmann Flexon LLC, Burgettstown PA, USA

Hörmann is the only manufacturer worldwide that offers you a complete range of all major building products from one source. We manufacture in highly-specialised factories using the latest production technologies. The close-meshed network of sales and service companies throughout Europe, and activities in the USA and China, make Hörmann your strong partner for first-class building products, offering "Quality without Compromise".

GARAGE DOORS **OPERATORS** INDUSTRIAL DOORS LOADING EQUIPMENT HINGED DOORS DOOR FRAMES



Hörmann (UK) Ltd, Gee Road, Coalville, Leicestershire LE67 4JW Phone (01530) 513000, Fax (01530) 513001